STATISTICAL AUDIT

OKLAHOMA HORSE RACING COMMISSION STATISTICAL REPORT OF GAMING OPERATIONS WILL ROGERS DOWNS AND REMINGTON PARK

June 2012





Oklahoma State Auditor & Inspector Gary A. Jones, CPA, CFE OKLAHOMA HORSE RACING COMMISSION STATISTICAL REPORT OF GAMING OPERATIONS WILL ROGERS DOWNS AND REMINGTON PARK JUNE 2012

This publication, issued by the Oklahoma State Auditor and Inspector's Office as authorized by 74 O.S. § 212, has not been printed, but is available on the agency's website (<u>www.sai.ok.gov</u>) and in the Oklahoma Department of Libraries Publications Clearinghouse Digital Collection, pursuant to 74 O.S. § 3105.B.



Oklahoma State Auditor & Inspector

2300 N. Lincoln Blvd. • State Capitol, Room 100 • Oklahoma City, OK 73105 • Phone: 405.521.3495 • Fax: 405.521.3426

July 16, 2012

TO THE MEMBERS OF THE OKLAHOMA HORSE RACING COMMISSION

Transmitted herewith is the Statistical Report of Gaming Operations for Will Rogers Downs and Remington Park for the month of June 2012. The report is the result of our monitoring and data accumulation in accordance with the State Auditor and Inspector's contract with the Oklahoma Horse Racing Commission.

The goal of the State Auditor and Inspector is to promote accountability and fiscal integrity in state and local government. Maintaining our independence as we provide this service to the taxpayers of Oklahoma is of utmost importance.

We wish to take this opportunity to express our appreciation for the assistance and cooperation extended to our Office during our engagement.

Sincerely,

sany aft

GARY A. JONES, CPA, CFE OKLAHOMA STATE AUDITOR & INSPECTOR

TABLE OF CONTENTS

	PAGE
STATE AUDITOR AND INSPECTOR LETTER	4
STATISTICAL REPORT OF GAMING OPERATIONS	5



Oklahoma State Auditor & Inspector

2300 N. Lincoln Blvd. • State Capitol, Room 100 • Oklahoma City, OK 73105 • Phone: 405.521.3495 • Fax: 405.521.3426

TO THE MEMBERS OF THE OKLAHOMA HORSE RACING COMMISSION

We compiled the information presented in this report from the statistical data obtained from the gaming vendors and licensees located at Will Rogers Downs and Remington Park for the month of June 2012.

We were not engaged to perform an audit in accordance with generally accepted auditing standards, the objective of which would be the expression of an opinion on specified elements or accounts. Accordingly, we do not express such an opinion. This report relates only to the procedures specified above and does not extend to any financial statements of the racetracks or racinos taken as a whole.

In planning and performing these procedures, we considered the internal control structure of the gaming departments; however, our procedures were substantially less in scope than the procedures we would have applied if we had been engaged to express an opinion on the internal controls. Accordingly, we do not express an opinion on their internal control structure.

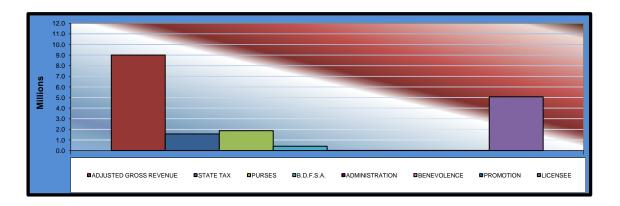
Sincerely,

sany a f

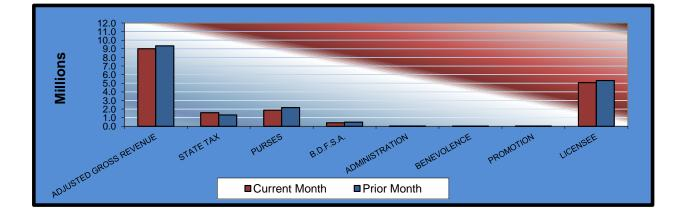
GARY A. JONES, CPA, CFE OKLAHOMA STATE AUDITOR & INSPECTOR

July 16, 2012

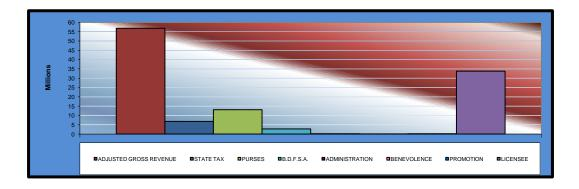
Gaming Days This Month Opening Date	<u>TOTAL</u> 60	WILL ROGERS <u>DOWNS</u> 30 12/09/05	REMINGTON <u>PARK</u> 30 11/21/05
Adjusted Gross Revenue	<u>\$8,999,093.52</u>	<u>\$1,599,889.27</u>	<u>\$7,399,204.25</u>
State Tax			
Higher Education Trust Fund Education Reform	189,369.63 1,388,710.60	19,198.67 140,790.26	170,170.96 1,247,920.34
Purse Fund			
Purses Thoroughbred	948,817.24	188,975.87	759,841.37
Quarterhorse	822,459.99	173,010.67	649,449.32
Paint & Appaloosa	103,809.52	19,223.41	84,586.11
Breeding Development Fund	,	-, -	- ,
Special Account			
Thoroughbred	194,846.99	22,807.43	172,039.56
Quarterhorse	206,837.82	17,594.31	189,243.51
Paint & Appaloosa	10,556.89	1,954.92	8,601.97
Administration			
Thoroughbred	11,729.89	2,172.14	9,557.75
Quarterhorse	10,556.90	1,954.92	8,601.98
Paint & Appaloosa	1,172.99	217.21	955.78
Benevolence			
Thoroughbred	5,864.94	1,086.06	4,778.88
Quarterhorse	5,278.45	977.46	4,300.99
Paint & Appaloosa	586.49	108.61	477.88
Promotions The result has d	44 700 00	0 4 70 4 4	0 557 75
Thoroughbred	11,729.89	2,172.14	9,557.75
Quarterhorse	10,556.90	1,954.92 217.21	8,601.98 955.78
Paint & Appaloosa	1,172.99	217.21	900.78
Licensee	\$5,075,035.40	\$1,005,473.06	\$4,069,562.34



Gaming Days Opening Date	<u>TOTAL</u> 60	PRIOR <u>MONTH</u> 61	% <u>CHANGE</u> -1.64%	PRIOR <u>YEAR</u> 60	% <u>CHANGE</u> 0.00%
Adjusted Gross Revenue	\$8,999,093.52	\$9,335,949.22	-3.61%	\$8,296,627.98	8.47%
State Tax					
Higher Education Trust Fund	189,369.63	157,630.93	20.13%	157,994.38	19.86%
Education Reform	1,388,710.60	1,155,960.18	20.13%	1,158,625.40	19.86%
Purse Fund					
Purses					
Thoroughbred	948,817.24	1,095,083.67	-13.36%	941,416.83	0.79%
Quarterhorse	822,459.99	947,465.26	-13.19%	808,943.18	1.67%
Paint & Appaloosa	103,809.52	120,093.77	-13.56%	99,957.39	3.85%
Breeding Development Fund					
Special Account					
Thoroughbred	194,846.99	227,983.27	-14.53%	159,808.67	21.93%
Quarterhorse	206,837.82	243,295.00	-14.98%	182,159.76	13.55%
Paint & Appaloosa	10,556.89	12,212.93	-13.56%	10,165.15	3.85%
Administration					
Thoroughbred	11,729.89	13,569.92	-13.56%	11,294.61	3.85%
Quarterhorse	10,556.90	12,212.93	-13.56%	10,165.15	3.85%
Paint & Appaloosa	1,172.99	1,356.99	-13.56%	1,129.46	3.85%
Benevolence					
Thoroughbred	5,864.94	6,784.96	-13.56%	5,647.31	3.85%
Quarterhorse	5,278.45	6,106.46	-13.56%	5,082.59	3.85%
Paint & Appaloosa	586.49	678.50	-13.56%	564.74	3.85%
Promotions The accurate based	44 700 00	40 500 00	40 500/	44 004 04	0.050/
Thoroughbred	11,729.89	13,569.92	-13.56%	11,294.61	3.85%
Quarterhorse	10,556.90	12,212.93	-13.56%	10,165.15	3.85%
Paint & Appaloosa	1,172.99	1,356.99	-13.56%	1,129.46	3.85%
Licensee	\$5,075,035.40	\$5,308,374.61	-4.40%	\$4,721,084.14	7.50%

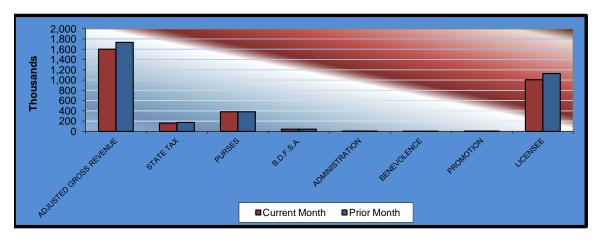


	TOTAL	WILL ROGERS DOWNS	REMINGTON PARK
Gaming Days This Year	364	182	182
Opening Date		12/09/05	11/21/05
Adjusted Gross Revenue	<u>\$56,853,312.43</u>	<u>\$10,689,099.33</u>	<u>\$46,164,213.10</u>
State Tax			
Higher Education Trust Fund	816,210.30	128,269.18	687,941.12
Education Reform	5,985,542.23	940,640.73	5,044,901.50
Purse Fund			
Purses			
Thoroughbred	6,626,691.70	1,177,427.46	5,449,264.24
Quarterhorse	5,718,545.32	1,077,955.13	4,640,590.19
Paint & Appaloosa	718,964.40	119,772.79	599,191.61
Breeding Development Fund			
Special Account			
Thoroughbred	1,294,102.54	142,103.32	1,151,999.22
Quarterhorse	1,410,169.48	109,622.57	1,300,546.91
Paint & Appaloosa	73,115.01	12,180.28	60,934.73
Administration			
Thoroughbred	81,238.92	13,533.65	67,705.27
Quarterhorse	73,115.02	12,180.28	60,934.74
Paint & Appaloosa	8,123.93	1,353.38	6,770.55
<u>Benevolence</u>			
Thoroughbred	40,619.45	6,766.82	33,852.63
Quarterhorse	36,557.51	6,090.14	30,467.37
Paint & Appaloosa	4,061.96	676.70	3,385.26
Promotions			
Thoroughbred	81,238.92	13,533.65	67,705.27
Quarterhorse	73,115.02	12,180.28	60,934.74
Paint & Appaloosa	8,123.93	1,353.38	6,770.55
Licensee	\$33,803,776.79	\$6,913,459.59	\$26,890,317.20

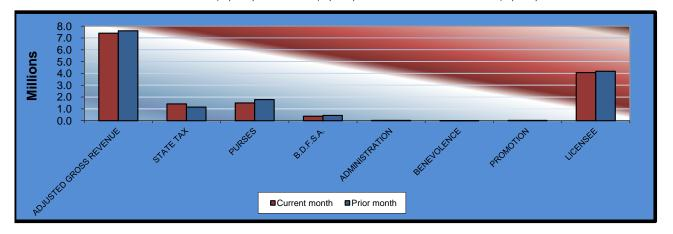


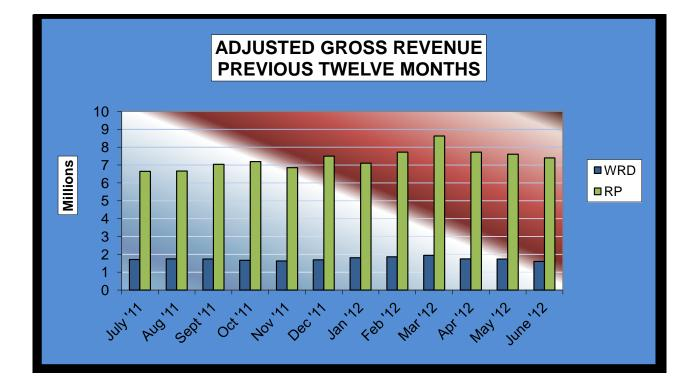
June 2012

Will Rogers Downs	CURRENT MONTH	PRIOR <u>MONTH</u>	% <u>CHANGE</u>	June <u>2011</u>	% <u>CHANGE</u>
Gaming Days	30	31	-3.23%	30	0.00%
Opening Date	12/09/05				
Adjusted Gross Revenue	\$ 1,599,889.27	\$1,736,025.35	-7.84%	\$1,671,652.17	-4.29%
State Tax					
Higher Education Trust Fund	19,198.67	20,832.30	-7.84%	20,059.83	-4.29%
Education Reform	140,790.26	152,770.23	-7.84%	147,105.39	-4.29%
Purse Fund					
Purses					
Thoroughbred	188,975.87	188,792.76	0.10%	185,805.70	1.71%
Quarterhorse	173,010.67	172,843.02	0.10%	170,108.32	1.71%
Paint & Appaloosa	19,223.41	19,204.78	0.10%	18,900.92	1.71%
Breeding Development Fund					
Special Account					
Thoroughbred	22,807.43	22,785.33	0.10%	22,424.83	1.71%
Quarterhorse	17,594.31	17,577.26	0.10%	17,299.15	1.71%
Paint & Appaloosa	1,954.92	1,953.03	0.10%	1,922.12	1.71%
Administration					
Thoroughbred	2,172.14	2,170.03	0.10%	2,135.69	1.71%
Quarterhorse	1,954.92	1,953.03	0.10%	1,922.12	1.71%
Paint & Appaloosa	217.21	217.00	0.10%	213.57	1.70%
Benevolence					
Thoroughbred	1,086.06	1,085.02	0.10%	1,067.85	1.71%
Quarterhorse	977.46	976.51	0.10%	961.07	1.71%
Paint & Appaloosa	108.61	108.51	0.09%	106.79	1.70%
Promotions					
Thoroughbred	2,172.14	2,170.03	0.10%	2,135.69	1.71%
Quarterhorse	1,954.92	1,953.03	0.10%	1,922.12	1.71%
Paint & Appaloosa	217.21	217.00	0.10%	213.57	1.70%
Licensee	\$ 1,005,473.06	\$1,128,416.48	-10.90%	\$1,077,347.44	-6.67%



Remington Park	CURRENT <u>MONTH</u>	PRIOR <u>MONTH</u>	% <u>CHANGE</u>	June <u>2011</u>	% <u>CHANGE</u>
Gaming Days	30	31	-3.23%	30	0.00%
Opening Date	11/21/05				
Adjusted Gross Revenue	\$7,399,204.25	\$7,599,923.87	-2.64%	\$6,624,975.81	11.69%
State Tax					
Higher Education Trust Fund	170,170.96	136,798.63	24.40%	137,934.55	23.37%
Education Reform	1,247,920.34	1,003,189.95	24.40%	1,011,520.01	23.37%
Purse Fund					
Purses					
Thoroughbred	759,841.37	906,290.91	-16.16%	755,611.13	0.56%
Quarterhorse	649,449.32	774,622.24	-16.16%	638,834.86	1.66%
Paint & Appaloosa	84,586.11	100,888.99	-16.16%	81,056.47	4.35%
Breeding Development Fund	0 1,000111	,		01,000111	
Special Account					
Thoroughbred	172,039.56	205,197.94	-16.16%	137,383.84	25.23%
Quarterhorse	189,243.51	225,717.74	-16.16%	164,860.61	14.79%
Paint & Appaloosa	8,601.97	10,259.90	-16.16%	8,243.03	4.35%
Administration	-,	-,		-,	
Thoroughbred	9,557.75	11,399.89	-16.16%	9,158.92	4.35%
Quarterhorse	8,601.98	10,259.90	-16.16%	8,243.03	4.35%
Paint & Appaloosa	955.78	1,139.99	-16.16%	915.89	4.36%
Benevolence					
Thoroughbred	4,778.88	5,699.94	-16.16%	4,579.46	4.35%
Quarterhorse	4,300.99	5,129.95	-16.16%	4,121.52	4.35%
Paint & Appaloosa	477.88	569.99	-16.16%	457.95	4.35%
Promotions					
Thoroughbred	9,557.75	11,399.89	-16.16%	9,158.92	4.35%
Quarterhorse	8,601.98	10,259.90	-16.16%	8,243.03	4.35%
Paint & Appaloosa	955.78	1,139.99	-16.16%	915.89	4.36%
Licensee	\$4,069,562.34	\$4,179,958.13	-2.64%	\$3,643,736.70	11.69%







OFFICE OF THE STATE AUDITOR AND INSPECTOR 2300 N. LINCOLN BOULEVARD, ROOM 100 OKLAHOMA CITY, OK 73105-4896

WWW.SAI.OK.GOV